Price List 2019

valid from 01.03.2019 until 31.12.2019



www.tuchel.com Tel.: +49 (0) 5971 96 75-0



TUCHEL-SWEEP		
	Road sweepers	
SIMPI FX	<u>-</u>	4
SOLO		13
WB 750 and HYDRO DRIVE		14
TUCHEL-SNOW		
	Snow blades / Snow plows	
L-SK		1!
SK-K		1
SK-F		1
L-SF		18
SF		1
VARIO		20
Salt spreader TS 120 / 200		2
TUCHEL-TRAC		
	Vehicles	
TUCHEL-TRAC TRIO		22
TUCHEL-TOOL FARM-CLEAN		25
Technical data sheet "A-frame"		2
Technical data sheet "Three-point linkag	ge"	2
Technical data sheet "3-D levelling" and	l "Hydraulic connectors"	2
Technical data sheet "Brooms" and Expo	ort Sales Team	2
Notes		30





40,-

40,-

40,-

SIMPLEX road sweeper - only for front-mounting (mechanical / hydraulic)

WORKING WIDTH IN ANGLED POSITION	120 cm 113 cm	135 cm 127 cm	150 cm 141 cm
Basic machine incl.: brush adjustment by spindle, mechanical angling, brush ø 400 mm, 100 % PP Brush segment, support wheels Ø 180 x 50 mm, available with PTO-drive via PTO-shaft, Transmission angle adjustable (PTO shaft included) height of the PTO shaft on the vehicle max. 40 cm or hydraulic drive incl. attachment system, optionally:	2.545,-	2.698,-	2.816,-
A-frame CAT communal with FIXED mounting bracket (see page 26)			
A-frame CAT 0 with FIXED mounting bracket (see page 26)			
Three-point linkage CAT I / II with FIXED mounting bracket (see page 27)			
Quick-hitch for Tuchel-Trac TRIO with FIXED mounting bracket			
Quick-hitch for front mowers (direct mounting - adjustment required) with FIXED mounting bracket			
3-D floating system	158,-	158,-	158,-
Attachment system for yard loaders or municipal utility vehicles incl. 3-D floating system	197,-	197,-	197,-
Brush ø 400 mm, 50 % PP / 50 % wire brush segment (not to be used for agriculture)	64,-	69,-	78,-
Brush ø 400 mm, 100 % PP snow brush, for the winter service	55,-	61,-	67,-

1160	Dirt	collection	equipment
1162	DIL	collection	equipment

Hopper incl. PU-lip (polyurethane), hydraulic emptying (one double-acting hydraulic drive circuit required) incl. shut-off valve for simple sweeping (no dismounting of hopper required), incl. 3rd support wheel Ø 180 x 50 mm and **pendulum** on mounting bracket to compensate for ground unevenness. 1.041,-1.015,-

1162 Options

Packaging (net)

Our prices are ex works!

Hydraulic angling				
one double-acting hydraulic drive circuit required				
- cannot be coupled with further functions		368,-	368,-	
Electro-magnetic commutator 12 V (for vehicles with only one double-acting hydraulic drive circuit)		543,-	543,-	
Side brush ø 500 mm, brush 100 % PP				
 hydraulic, incl. spring segment and speed adjustment, 				
one simple-acting respectively one double-acting hydraulic drive circuit required				
- can be coupled with hydraulic emptying and/or hydraulic drive		980,-	980,-	
Water-spray system for side brush		85,-	85,-	
Water-spray system • 12 V intermitting pump, switch board, 100 I water tank and rear 3-point linkage (CAT I / II)				
for the tank (H2O for rear mounting, only)		1.456,-	1.456,-	
Water-spray system				_
without water tank incl. intermitting pump and switch board		719,-	719,-	
Splash guard for the winter service, extra long, adjustable		186,-	198,-	
Side-marker lamps				_
prescribed to drive on public roads	(price for 2 pcs.)	260,-	260,-	
Signal flag holders and Signal flags	(price for 2 pcs.)	94,-	94,-	
Colour option				_
acc. to RAL (RAL 2004 = standard)		244	244,-	

IMPORTANT! Please always specify in orders:

Speed, turning direction and profile of PTO shaft, as well as the attachment system!





	WORKING WIDTH IN ANGLED POSITION	135 cm 127 cm	150 cm 141 cm	175 cr 165 cr
	Basic machine incl.: easy brush adjustment via adjusting lever, mechanical angling, splash guard, brush \emptyset 100 % PP-Beeline brush elements in honey-comb shape, a particular bushy brush ensures high durabillity, support wheels \emptyset 200 x 50 mm, available with	520 mm,		
(80198)	PTO-drive via PTO-shaft, height-adjustable gear (included in delivery) or hydraulic drive	2.768,-	2.853,-	3.192
	Brush ø 520 mm, 50 % PP / 50 % wire brush elements (not to be used for agriculture)	74,-	86,-	99
	Brush ø 520 mm, 100 % PP snow brush, for the winter-service (for retrofit, another type of brush shaft must be mounted, price on enquiry)	66,-	78,-	90
	Attachment systems			
9001	Three-point linkage CAT I / II incl. side levelling and pivoting part with pendulum compensation and screw-lip (see page 27)	713,-	713,-	713
9002	A-frame CAT communal incl. side levelling and pivoting part with pendulum compensation and screw-lip (see page 26)	633,-	633,-	633
9002	A-frame CAT 0 / I incl. side levelling and pivoting part with pendulum compensation and screw-lip (see page 2	782,-	782,-	782
9003	Attachment system for municipal vehicles incl. side levelling and pivoting part with pendulum compensand screw-lip; 2 extra stable wheels ø 200 x 50 mm, steel-welded	sation 915,-	915,-	91!
9004	Attachment system for yard loaders and small wheel loaders incl. pivoting part with 3-D levelling 2 extra strong wheels Ø 200 x 50 mm, steel-welded	944,-	944,-	944
1751	Dirt collection equipment			
	Hopper incl. PU-lip (polyurethane), hydraulic emptying (one double-acting hydraulic drive circuit require cock for simple sweeping (no dismounting of hopper required), incl. 3rd support wheel ø 200 x 50 mm (ensures a regular pressure and guide downwards)	d) incl. shut-off 929,-	990,-	1.05
	High-fill flap inside the hopper, provides approx. + 30 % fill-capacity	94,-	94,-	9
	Hydraulic angling • one double-acting hydraulic drive circuit required - cannot be coupled with other functions	368,-	368,-	36
	Electro-magnetic commutator 12/24 V, for vehicles with only one double-acting hydraulic drive circuit	543,-	543,-	54
	Side brush ø 600 mm (only possible on the right), brush 100 % PP • hydraulic, incl. spring segment and speed adjustment, one simple-acting respectively double-acting drive circuit required - can be coupled with hydraulic emptying and/or hydraulic drive - only possible in combination with hopper	1.059,-	1.059,-	1.05
	Water-spray system for side brush	85,-	85,-	8
	Water-spray system • 12 V intermitting pump, switch board, 100 l water tank and rear 3-point linkage (CAT I / II) for the tank (H2O for rear mounting, only)	1.536,-	1.536,-	1.53
	Water-spray system • without water tank incl. intermitting pump and switch board	719,-	719,-	71
	3rd support wheel • for simple sweeping road sweeper, height adjustable, ø 200 x 50 mm	230,-	230,-	23
	Extra strong wheels • for hard working conditions and very uneven surfaces, Ø 200 x 50 mm, steel-welded -for 900	93 and 9004 incl. 108,- / pc.	108,- / pc.	108,-/
	Splash guard • for the winter service, extra long, adjustable	203,-	203,-	20
	Side-marker lamps • prescribed to drive on public roads (price for	or 2 pcs.) 260,-	260,-	26
	Signal flag holders and Signal flags (price for	or 2 pcs.) 94,-	94,-	9
	Colour option • acc. to RAL (RAL 2004 = standard)	244,-	244,-	24
	Packaging (net)	40,-	40,-	4

IMPORTANT! Please always specify in orders: Speed, turning direction and profile of PTO shaft, as well as the attachment system!

260 cm

244 cm

2.029-





230 cm

216 cm

1.563,-

1352	ECO road sweeper (hydraulic / mechanical)		
	WORKING WIDTH IN ANGLED POSITION	150 cm 141 cm	180 cm 169 cm
	Basic machine incl.: mechanical angling, splash guard, strong hydraulic motor, brush ø 520 mm, 100 % PP brush segment, height adjustable brand named wheels ø 200 x 50 mm	1.478,-	1.509,-

Brush ø 520 mm, 50 % PP / 50 % wire brush segments (not to be used for agriculture)	92,-	101,-	115,-	129,-
Brush ø 520 mm, 100 % PP snow brush, for the winter service	72,-	82,-	91,-	102,-
Brush ø 520 mm, 100 % PP brush rings, honey-comb shaped, bushy long-life brush, excellent for coarse dirt (for subsequent retrofit from brush segment to brush rings, another shaft is required; price on enquiry)	150,-	163,-	176,-	190,-

	Attachment systems				
9001	Three-point linkage CAT I / II, rigid attachment (see page 27)	412,-	412,-	412,-	412,-
9001	Three-point linkage CAT I / II for PTO-drive (see page 27)	461,-	461,-	461,-	
9004	Yard loader attachment system / front loader plate, pivoting part with parallelogram and pendulum compensation, incl. height indicator	940,-	940,-	940,-	
9005	Fork-tines attachment 140 x 65 mm, pivoting part incl. parallelogram and height indicator	847,-	847,-	847,-	
9005	Extra charge for bigger fork-tines (165 x 85 mm)	172,-	172,-	172,-	
9002	A-frame CAT communal / 0 / I, pivoting part incl. pendulum compensation and screw-lip (see page 26)	746,-	746,-	746,-	
1352	Side levelling	210,-	210,-	210,-	210,-

1352	Dirt collection equipment				
	Hopper, mechanical emptying (without PU-lip)	426,-	445,-	475,-	531,-
	PU-lip (polyurethane) in order to avoid that little stones slip onto public roads; reduces considerably dust development and avoids scraping on road carpets	79,-	94,-	118,-	135,-

1352	Options				
	Hydraulic emptying (one double-acting hydraulic drive circuit required)	443,-	443,-	443,-	443,-
	Extra strong wheels ø 200 x 50 mm, steel-welded	108,- / pc.	108,- / pc.	108,- / pc.	108,- / pc.
	3rd support wheel only for front mounting ø 200 x 50 mm (required for all attachment systems with a parallelogram	363,-	363,-	363,-	363,-
	Hydraulic angling (one additional double-acting hydraulic drive circuit required)	438,-	438,-	438,-	438,-
	Electro-magnetic commutator 12/24 V, (for vehicles with only one double-acting hydraulic drive circuit)	692,-	692,-	692,-	692,-
	PTO-drive, Additional charge, only with Three-point linkage (front mounting on enquiry)	692,-	692,-	692,-	
80198	PTO-shaft	263,-	263,-	263,-	
	Side brush, ø 600 mm, brush 100 % PP, incl. spring segment and shut-off cock - can be coupled with hydraulic emptying and / or hydraulic drive - only possible in combination with hopper	1.026,-	1.026,-	1.026,-	1.026,-
	Colour option acc. to RAL (RAL 2004 = standard)	244,-	244,-	244,-	244,-

Packaging (net)	40,-	40,-	40,-	40,-
Our prices are ex works!				





1382	PLUS road sweeper (hydraulic)						
	WORKING WIDTH IN ANGLED POSITION	135 cm 127 cm	150 cm 141 cm	180 cm 169 cm	200 cm 187 cm	230 cm 216 cm	260 cm 244 cm
	Basic machine incl.: stable basic frame incl. mounting device; hydraulic drive with a strong hydraulic motor; broom with overrun control; in the return integrated drain line; brush ø 590 mm; 100 % PP WaveLine mixture with CrownLock system, for excellent sweeping results and high longevity; simple brush adjustment via adjusting lever with optimized sweeping angle;						
	mechanical angling; brand-named wheels ø 250 x 50 mm	2.103,-	2.201,-	2.329,-	2.457,-	2.697,-	3.348,-
	internal motor	513,-	513,-	513,-	513,-	513,-	513,-
	Splash guard for simple sweeping application, extra long (380 mm) incl. splash protection flap		251,-	268,-	268,-	278,-	289,-
	Brush Ø 590 mm, 100 % PP brush rings in honey-comb shape no extra charge Brush Ø 590 mm, 50 % PP / 50 % wire brush rings	95,-	95,-	137,-	137,-	179,-	179,-
	Brush Ø 590 mm, 100 % Snowline brush rings in honey-comb shape, for the winter service	47,-	47,-	69,-	69,-	89,-	89,-
	Attachment systems						
	Three-point linkage CAT I/II rigid attachment (see page 27)	412,-	412,-	412,-	412,-	412,-	412,-
	Joint bearing for an optimum bottom conformity (Three-point linkage, front mounting)	126,-	126,-	126,-	126,-	126,-	126,-
	A-frame CAT Communal / 0 / I, incl. pivoting part	,	,	•	,	,	
	with pendulum adaptor and screw-lip (see page 26)	743,-	743,-	743,-	743,-	743,-	743,-
	Yard loader attachment / front-loader plate incl. pivoting part with parallelogram, pendulum compensation, incl. height indicator	940,-	940,-	940,-	940,-	940,-	940,-
	Wheel-/telescopic loader attachment (quick-hitch) 3-D floating system w/roller guide, pendulum compensation and	· ·		<u>-</u>			
	height indicator (shows mid-position in levelling) (see page 28)	1.552,-	1.552,-	1.552,-	1.552,-	1.552,-	1.552,-
	Fork-tines system, 150 x 60 mm pivoting part with parallelogram and height indicator; incl. quick-locking device Fork-tines system, 150 x 60 mm	857,-	857,-	857,-	857,-	857,-	857,-
	3-D floating system incl. roller floating tunnel, pendulum compensation and height indicator (shows mid-position in levelling); incl. quick-locking device	1.412,-	1.412,-	1.412,-	1.412,-	1.412,-	1.412,-
	Extra charge for bigger fork-tines (200 x 100 mm)	172,-	172,-	172,-	172,-	172,-	172,-
	Attachment system for municipal utility vehicles (Multicar,), pivoting part with pendulum adaptor and screw-lip, incl. side levelling	1.411,-	1.411,-	1.411,-	1.411,-	1.411,-	1.411,-
	Attachment plate with lifting system incl. reinforced pivoting part, lifting part with pressure limit, levelling, pendulum compensation and transport securing appropriate for Unimog front-attachment plate DIN 76060: • shape B (size 3) incl. fastening via pivoting screws M30 or clamping screws M24						
	• shape A (size 5) incl. fastening via pivoting screws M30				2.785,-	2.785,-	2.785,-
	Side levelling	210,-	210,-	210,-	210,-	210,-	210,-
1382	Dirt collection equipment						
	Large hopper with PU-lip (polyurethane) and hydraulic emptying , incl. mechanical shut-off cock for simple sweeping (no dismounting of hopper required), 1 double-acting hydraulic-drive circuit required	1.193,-	1.215,-	1.239,-	1.263,-	1.285,-	1.323,-
	High-fill flap inside the hopper, fill capacity approx. $+30~\%$	73,-	73,-	102,-	102,-	102,-	171,-
1382	Options						
	3rd support wheel (for front mounting, only), Ø 250 x 50 mm (required for all attachment systems with parallelogram and roller floating tunnel) • short version for sweeper without hopper available (same price)	363,-	363,-	363,-	363,-	363,-	363,-
	Oil flow controller incl. pressure control valve for an infinitely variable speed adjustment • 90 - 129 liters for vehicles with pump capacity of more than 90 l/min.	630,-	630,-	630,-	630,-	630,-	630,-
	• 130 liter with 1" connectors; for vehicles with pump capacity of more than 130 l/min. Hydraulic angling (one additional double-acting hydraulic drive circuit required)	1.034,- 438,-	1.034,- 438,-	1.034,- 438,-	1.034,- 438,-	1.034,- 438,-	1.034,- 438,-
	Electro-magnetic commutator 12/24 V, (for vehicles with only one double-acting hydraulic drive circuit)	692,-	692,-	692,-	692,-	692,-	692,-
	Water-spray system 12/24 V, intermitting pump and switch board,						
	side brush (if ordered), will also be equipped w/water-spray device • 100 tank	1.224,-	1.224,-	1.224,-	1.224,-	1.224,-	1.224,-
	200 tank without tank	 784,-	1.413,- 784,-	1.413,- 784,-	1.413,- 784,-	1.413,- 784,-	1.413,- 784,-
	Side brush ø 600 mm, brush 100% PP, incl. spring segment, speed adjustment, shut-off cock and snap closing - can be coupled with hydraulic emptying and / or hydraulic drive - only possible in combination with hopper	1.065,-	1.065,-	1.065,-	1.065,-	1.065,-	1.065,-
	Extra strong wheels ø 250 x 80 mm, for hard working conditions and uneven surfaces,	110 /	110 /	110 /	110 /	110 /	110 /
	(recommended for a working width from 260 cm) Side-marker lamps (LED); prescribed to drive on public roads (price for 2 pcs.)	119,-/pc. 260,-	119,-/pc. 260,-	119,-/pc. 260,-	119,-/pc. 260,-	119,-/pc. 260,-	119,-/pc. 260,-
		-				-	
	Signal flag holders and Signal flags (price for 2 pcs.) Colour option acc. to RAL (RAL 2004 = standard)	94,-	94,-	94,-	94,-	94,-	94,- 244,-
	Spanniace. to the Little 2007 - Standardy	2- -,-	<u>۲</u> ۳,-	2 11 ,-	2- -	<u>۲۳,</u> -	- ۱۹۱ ۰
	Packaging (net)	40,-	40,-	40,-	40,-	40,-	40,-
	Our prices are ex works!						

TUCHEL-SWEEP PROFI 660



1552	PROFI 660 road sweeper (hydraulic)				
	WORKING WIDTH IN ANCIED POSITION	200 cm	230 cm	260 cm	280 cm 260 cm
	WORKING WIDTH IN ANGLED POSITION	188 cm	216 cm	244 cm	260 Cm
	Basic machine incl.: stable chassis with mounting device, power is provided by an internal hydraulic motor (standard); broom w/overrun control, in the return integrated drain line; brush ø 660 mm, 100 % PP WaveLine mixture with CrownLock system, extra thick brush with high durability, simple brush adjustment via adjusting lever optimizing				
	the sweeping angle, mechanical angling, brand-named support wheels ø 250 x 60 mm	3.689,-	3.820,-	4.586,-	5.664,-
	Splash guard for simple sweeping application, extra long (380 mm) incl. splash protection flap	270,-	280,-	292,-	308,-
	Brush ø 660 mm, 100 % PP brush rings in honey-comb shape no extra charge				
	Brush ø 660 mm, 50 % PP / 50 % wire brush rings	160,-	170,-	180,-	192,-
	Brush ø 660 mm, 100 % Snowline brush rings in honey-comb shape, for the winter service	81,-	91,-	101,-	112,-
1552	Attachment systems				
	Wheel loader / telehandler quick hitch system, 3-D floating system w/roller guide, pendulum adapter and height indicator (shows mid-position in levelling) (see page 28)	1.751,-	1.751,-	1.751,-	1.751,-
	Fork-tines attachment 150 x 60 mm 3-D floating system w/roller guide, pendulum adapter and height indicator (shows mid-position in levelling), incl. quick-locking device	1.689,-	1.689,-	1.689,-	1.689,-
	Surcharge for bigger fork-tines (200 x 100 mm)	172,-	172,-	172,-	172,-
	Three-point linkage CAT I / II, 3-D floating system w/roller guide, pendulum adapter and height indicator (shows mid-position in levelling) (see page 27)	1.520,-	1.520,-	1.520,-	1.520,-
	A-frame CAT I, 3-D floating system w/roller guide, pendulum adapter and height indicator (shows mid-position in levelling) (see page 26)	1.392,-	1.392,-	1.392,-	1.392,-
	Combined attachment system (different combinations possible)		on	request	
	Attachment plate				
	incl. reinforced pivoting part, hydraulic cylinder w/pressure limit, levelling and pendulum compensation, transport securing, appropriate for Unimog front-attachment plate DIN 76060: • shape B (size 3) incl. fastening via pivoting screws M30 or clamping screws M24 • shape A (size 5) incl. fastening via pivoting screws M30	2.840,-	2.840,-	2.840,-	2.840,-
1552	Dirt collection equipment				
	Large hopper incl. PU-lip, hydraulic emptying with shut-off cock (mechanical), for simple sweeping (no dismounting of the dirt collector required), high-fill flap inside the collector (approx. + 30% more fill-capacity), integrated 3rd support wheel (Ø 250 x 60 mm) ensures a regular bottom guidance & the dirt collector is constantly kept at an equal height	1.473,-	1.513,-	1.577,-	1.605,-
1552	Options				
	Oil flow controller incl. pressure control valve for an infinitely variable speed adjustment • 90 - 129 liters, for vehicles with pump capacity of more than 90 l/min • 130 liters with 1" connectors; for vehicles with pump capacity of more than 130 l/min; for extra big wheel- and telescopic loaders / tractors	630,- 1.034,-	630,- 1.034,-	630,- 1.034,-	630,- 1.034,
	Hydraulic angling (one additional double-acting hydraulic drive circuit required)	438,-	438,-	438,-	438,-
	Electro-magnetic commutator 12/24 V (for vehicles with only one double-acting hydraulic drive circuit)	692,-	692,-	692,-	692,-
	 Water-spray system 12/24 V with intermitting-pump and switch board, side brush (if ordered) also with spraying devic 200 I tank without tank 	1.413,- 784,-	1.413,- 784,-	1.413,- 784,-	1.413,- 784,-
	Side brush ø 600 mm, brush 50% PP / 50% flat steel (further material combinations on enquiry) incl. spring element, speed regulation, shut-off cock and snap closing, - can be coupled with hydraulic emptying and / or hydraulic drive				
	- only possible in combination with hopper	1.178,-	1.178,-	1.178,-	1.178,-
	Surcharge: Side brush with hydraulic lowering (one additional double-acting hydraulic drive circuit required)	470,-	470,-	470,-	470,-
	Leaves deflector, removes light material from the brush Sevening device straight shape hydraulic operation (2 hydraulic culinders) for simple superping or with hopper	286,-	286,-	302,-	302,-
	Scraping device , straight shape, hydraulic operation (2 hydraulic cylinders), for simple sweeping or with hopper, optimum adaptation to the ground by spring-borne shares, shares can be adjusted and be used both-ways - not possible in combination with a side brush	2.450,-	2.850,-	3.200,-	3.450,-
	3rd support wheel ø 250 x 60 mm, only for simple sweeping	552,-	552,-	552,-	552,-
	Extra strong wheels ø 250 x 80 mm, for hard work and for very uneven ground	131,-/pc.	131,-/pc.	131,-/pc.	131,-/pc.
	Heavy-duty guide rollers (CSE tyres) Ø 306 x 116 mm	339,-/pc.	339,-/pc.	339,-/pc.	339,-/pc.
	Side-marker lamps (LED); prescribed to drive on public roads (road traffic act) (price for 2 pcs.)	260,-	260,-	260,-	260,-
	Signal flag holders and signal flags (price for 2 pcs.)	94,-	94,-	94,-	94,-
	Colour option acc. to RAL (RAL 2004 = standard)	244,-	244,-	244,-	244,-
	Packaging (net)	40,-	40,-	40,-	40,-
	Our prices are ex works!				



Our prices are ex works!



1561 PROFI CHAMP road sweeper (hydraulic)

1561	PROFI CHAMP road sweeper (hydraulic)		
		240 cm	280 cm
	WORKING WIDTH IN ANGLED POSITION	225 cm	255 cm
	Basic machine incl.: stable basic frame incl. mounting device, hydraulic drive with a strong internal hydraulic motor (standard), broom with overrun control, in the return integrated drain line; brush diameter ø 750 mm, 100 % PP WaveLine brush with CrownLock system, particular dense brush of great durability and very suitable for coarse dirt; simple brush adjustment via adjusting lever with an optimized sweeping angle, mechanical angling; brand-named wheels ø 405 x 110 mm	6.055,-	6.327,-
	Splash guard for simple sweeping application, extra long (500 mm) incl. splash protection flap	297,-	305,-
	Brush ø 750 mm, 50 % PP / 50% wire brush rings	194,-	210,-
	Brush ø 750 mm, 100 % Snowline brush rings, in honey-comb shape, for winter service	101,-	116,-
1561	Attachment systems		
	Wheel loader / telehandler attachment (quick-hitch system) 3-D floating system with roller guide, pendulum adapter and height indicator (shows mid-position in levelling) (see page 28)	1.893,-	1.893,-
	Fork-tines 150 x 60 mm 3-D floating system w/roller guide, pendulum adapter and height indicator (shows mid-position in levelling), incl. quick-locking device	2.385,-	2.385,-
	Surcharge for bigger fork-tines (200 x 100 mm)	174,-	174,-
	Three-point linkage CAT I / II, 3-D floating system w/roller guide, pendulum adapter and height indicator (shows mid-position in levelling) (see page 27)	1.867,-	1.867,-
	Three-point linkage CAT I / II (rear) rigid attachment, mounted on a slewing ring (see page 27)	1.533,-	1.533,-
	A-frame CAT I , 3-D floating system w/roller guide, pendulum adapter and height indicator (shows mid-position in levelling) (see page 26)	1.867,-	1.867,-
	Attachment plate incl. lifting system w/reinforced frame, hydraulic cylinder w/pressure limit, levelling and pendulum compensation, transport securing, appropriate for Unimog front-attachment plate DIN 76060: • shape B (size 3) incl. fastening via pivoting screws M30 or clamping screws M24	2.050	2.050
	• shape A (size 5) incl. fastening via pivoting screws M30	2.960,-	2.960,-
1561	Dirt collection equipment		
	Large hopper incl. PU-lip (polyurethane), hydraulic emptying with mechanical shut-off cock for simple sweeping (no dismounting of hopper required), high-fill flap inside the hopper for approx. +30% fill capacity; integrated 3rd support wheel ø 405 x 110 mm, to ensure a regular bottom guidance; hopper is constantly kept at an equal height	1.874,-	1.925,-
	Rear three-point linkage:		
	Hopper, without 3rd support wheel (3rd support wheel see belowfor change to front mounting 677,- Euro)	1.195,-	1.256,-
1561	Options		
	 Oil flow controller incl. pressure control valve for an infinitely variable speed adjustment 90 - 129 liters, for vehicles with pump capacity of more than 90 l/min 130 liter with 1" connectors; for vehicles with pump capacity of more than 130 l/min; (big wheel-/telescopic loaders/tractors) 	630,- 1.034,-	630,- 1.034,-
	Hydraulic angling (1 additional double-acting hydraulic drive circuit required)	438,-	438,-
-	Electro-magnetic commutator 12/24 V (for vehicles with only one double-acting hydraulic drive circuit)	692,-	692,-
	Water-spray system incl. 12/24 V pump w/intermission function and protection against dry run and switch board;		
	side brush (if ordered) will also be equipped w/water-spray device • 200 I tank • 400 I tank • without tank	1.413,- 2.326,- 784,-	1.413,- 2.326,- 784,-
	Side brush ø 750 mm, brush 50% PP / 50% flat steel,	, • 1,	
	incl. spring segment, speed adjustment, shut-off cock and quick-locking system - can be coupled with hydraulic emptying and / or hydraulic drive		
	- only possible for simple sweeping	1.255,-	1.255,-
	Surcharge: Side brush with hydraulic lowering (one additional double-acting hydraulic drive circuit required)	470,-	470,-
	Leaves deflector, removes light material from the brush	286,-	302,-
	Scraping device , hydraulic operation (2 hydraulic cylinders), height adjustment by spindles, for simple sweeping and sweeping with hopper, optimum bottom guidance by spring-borne shares, shares can be adjusted and be used both-way, dirt is led to the road sweeper - not possible in combination with a side brush	3.950,-	4.250,-
	3rd support wheel ø 405 x 110 mm (for simple sweeping and rear three-point attachment)	677,-	677,-
	Side-marker lamps (LED); for the public road traffic (price for 2 pcs.)	260,-	260,-
	Signal flag holders and signal flags (price for 2 pcs.)	94,-	94,-
	Colour option acc. to RAL (RAL 2004 = standard)	396,-	396,-
	Packaging (net)	70,-	70,-





1581	PROFI GIGANT road sweeper (hydraulic)				
	WORKING WIDTH IN ANGLED POSITION	260 cm 236 cm	290 cm 263 cm	320 cm 290 cm	350 cm 317 cm
	Basic machine incl.: 3-D levelling (swivelling part incl. levelling and roller floating tunnel), simple brush adjustment via adjusting-lever, 2 internal motors (incl. oil-flow controller > 90 liters, 1" hydraulic connectors), broom with overrun control, splash guard, brush ø 800 mm, 100 % PP-Beeline brush rings in honey-comb shape, particular dense brush of great durability and very suitable for coarse dirt; brand-named wheels ø 410 x 145 mm	10.121,-	10.963,-	12.128,-	13.293,-
	Brush ø 800 mm, 50 % PP / 50 % wire brush rings	261,-	291,-	330,-	371,-

	Attachment systems Wheel loader-/ telehandler attachment (quick-hitch)				
9018	Wheel loader-/ telehandler attachment (quick-hitch) incl. levelling and height indicator (shows mid-position in levelling) (see page 28)	2.376,-	2.376,-	2.376,-	2.376,-
9018	Three-point linkage CAT I / II incl. levelling and height indicator (shows mid-position in levelling); (see page 27)	1.913,-	1.913,-	1.913,-	1.913,-

1581	Dirt collection equipment				
	Large hopper incl. PU-lip (polyurethane), high-fill flap inside the hopper, approx. +30 % fill-capacity, hydraulic emptying via 2 cylinders with mechanical shut-off cock for simple sweeping (no dismounting of the hopper required), incl. 3rd and 4th support wheel ø 410 x 145 mm, ensures a regular pressure downwards (hopper is contstantly kept at an equal height)	3.944,-	4.402,-	4.856,-	5.312,-

1581	Options					
	Hydraulic angling via 2 cylinders (one additional double-acting hydraulic drive circuit required)		1.337,-	1.337,-	1.337,-	1.337,-
	Electro-magnetic commutator 12/24 V,					
	(for vehicles with only one double-acting hydraulic drive circuit)		692,-	692,-	692,-	692,-
	Water-spray system incl. 2 x 12/24 V intermitting-pumps and 2 x 200 l tanks,					
	switch board, spray-lip in the rear (Side brush, if ordered, will be with water kit, too)		2.326,-	2.326,-	2.326,-	2.326,-
	Side brush ø 850 mm, brush 50 % PP / 50 % wire,					
	incl. spring segment, speed adjustment and shut-off device					
	- can be coupled with hydraulic emptying and / or hydraulic drive					
	- only possible in combination with the hopper		2.190,-	2.190,-	2.190,-	2.190,-
	Surcharge: Side brush with hydraulic lowering					
	(1 additional double-acting hydraulic drive circuit required)		470,-	470,-	470,-	470,-
	3rd and 4th support wheel for simple sweeping application without hopper, only					
	brand-named wheels Ø 410 x 145 mm		1.894,-	1.894,-	1.894,-	1.894,-
	Side-marker lamps (LED); prescribed to drive on public roads	(price for 2 pcs.)	260,-	260,-	260,-	260,-
	Signal flag holders and signal flags	(price for 2 pcs.)	94,-	94,-	94,-	94,-
	Colour option acc. to RAL (RAL 2004 = standard)		468,-	468,-	468,-	468,-

Packaging (net)	75,-	75,-	75,-	75,-
Our prices are ex works!				





1781	BIG road	sweeper	(hydraulic)

	120 cm	150 cm	180 cm	
Bucket sweeper incl.:				
compact / wheel loader hitch (quick-hitch system); incl. large bucket to collect				
dirt, wear & tear lip / knives tightly welded onto the bucket (increases the longevity of the bucket),				
strong internal hydraulic motor incl. overpressure protection, brush has an optimum pressure downwards				
by its specific weight, simple brush adjustment, brush ø 600 mm, 100 % PP-Beeline brush rings in				
honey-comb shape, very bushy long-life brush, excellent for coarse dirt	3.985,-	4.390,-	4.765,-	
Angle (approx. 25 degrees) to optimise the tilting-angle (allows high dumping), firm welding between				
bucket and quick-hitch system	265,-	265,-	265,-	
Strengthening package for continuous operation:				
wear & tear lip, made of armour steel				
 screw-under knives (bottom & side) made of armour steel 500 HB; lasts twice as long, 				
simply by turning	439,-	477,-	524,-	
Brush ø 600 mm, 50 % PP / 50 % wire brush rings	121,-	121,-	150,-	

81	Options				
	Hopper opening by 2 hydraulic cylinders				
	(additional double-acting hydraulic drive circuit required)	1.190,-	1.190,-	1.190,-	1.190
	(only possible for initial equipment)				
	Water-spray system with hopper opening by 2 hydraulic cylinders				
	incl. water tank, 12 V intermitting pump and switch board		4 224	4 224	4.22
	• 100 liter tank		1.224,-	1.224,-	1.224
	• 200 liter tank				1.413
	Electro-magnetic commutator 12/24 V				
	(for vehicles with only one double-acting hydraulic drive circuit)	692,-	692,-	692,-	692
	Water-spray system incl. water tank, 12 V intermitting-pump and switch board				
	• 100 liters	1.224,-	1.224,-	1.224,-	1.224
	• 200 liters			1.413,-	1.41
	Water-spray system for side brush	85,-	85,-	85,-	8
1 ()	Side brush ø 600 mm, mixed brush 50 % PP / 50 % wire, incl. spring segment				
	- can be coupled with hydraulic emptying and / or hydraulic drive	1.298,-	1.298,-	1.298,-	1.29
	Colour option acc. to RAL (RAL 2004 = standard)	244,-	244,-	244,-	244
	Packaging (net)	40,-	40,-	40,-	4
	Our prices are ex works!	40,-	40,-	40,-	





1821 IDEAL 650 road sweeper (hydrauli	1821	IDEAL	650	road	sweeper	(h	vdraulic)
---------------------------------------	------	--------------	-----	------	---------	----	----------	---

Basic machine incl.:	130 cm	150 cm	180 cm	210 cm
strong internal hydraulic motor/w double pressure limit valve, pendulating main brush incl. pressure adjustment downwards, large hopper with hydraulic emptying, PU-lip (polyurethane), dust protection covering, 3rd support wheel, brush Ø 650 mm, 100 % PP mixture for fine and coarse dirt, brand-named wheels Ø 250 x 60 mm	4.931,-	5.330,-	5.728,-	5.915,-

	Attachment systems				
9005	Fork-tines system 150 × 70 mm, incl. 3-D levelling and quick-locking system	782,-	782,-	782,-	782,-
9005	Extra charge for bigger fork-tines (210 x 110 mm)	201,-	201,-	201,-	201,-
9012	Combined fork-tines / wheel loader attachment (quick-hitch) incl. 3-D levelling	1.455,-	1.455,-	1.455,-	1.455,-
9029	Combined three-point linkage / fork-tines attachment	1.455,-	1.455,-	1.455,-	1.455,-

321	Options								
	Water-spray system								
	12/24 V switch board and intermitting-pump, side brush (if ordered) equipped with water-spray device, too								
	• 100 l tank	1.224,-	1.224,-	1.224,-	1.224,-				
	• 200 l tank			1.413,-	1.413,-				
	Side brush ø 750 mm, brush 100 % PP, with shut-off cock								
	- can be coupled with hydraulic emptying and / or hydraulic drive	1.311,-	1.311,-	1.311,-	1.311,-				
	Extra strong wheels ø 250 x 80 mm, for hard working conditions and uneven surfaces	131,-/pc.	131,-/pc.	131,-/pc.	131,-/pc.				
	Side-marker lamps (LED); prescribed to drive on public roads (price for 2 pcs.)	260,-	260,-	260,-	260,-				
	Oil flow controller incl. pressure control valve for an infinitely variable speed adjustment								
	>90 liters, for vehicles with pump capacity of more than 90 l/min	630,-	630,-	630,-	630,-				
	Colour option acc. to RAL (RAL 2004 = standard)	244,-	244,-	244,-	244,-				

	Special options				
9030	Separate and independent hydraulic system				
	incl. oil tank (Makes the sweeper independent from the carrier-vehicle. Oil mixture is eliminated,				
	in case that various carrier-vehicles are used.)				
	• 13 HP Honda GX 390 gasoline engine (Please enquire delivery time)	4.268,-	4.268,-	4.268,-	
	• 10 HP Yanmar diesel engine	5.688,-	5.688,-	5.688,-	

Packaging (net)	40,-	40,-	40,-	40,-
Our prices are ex works!				





1101	Solo push-broom				
		150 cm	190 cm	230 cm	280 cm
	Basic machine incl.: 11-row broom, stable basic frame, fork-tines attachment 150 x 70 mm, safety chain, 3 parking stands	1.371,-	1.661,-	1.955,-	2.314,-

1101	Attachment systems				
	Three-point linkage CAT I / II , A-frame CAT I (see page 26/27) or hitch system for buckets	420,-	420,-	420,-	420,-
	Yard-loader / Front loader attachment system (up to 0,4 m³ bucket capacity)	900,-	900,-	900,-	900,-
	Extra charge for bigger fork-tine pockets , screwed (200 x 100)	172,-	172,-	172,-	172,-
1101	Options				

1101	Options				
	Colour option acc. to RAL (RAL 2004 = standard)	244,-	244,-	244,-	244,-
	Packaging (net)	40,-	40,-	40,-	40,-
	Our prices are ex works!				

1.985,-





1911	Weed brush WB 750 for wheel loaders, communal vehicles, tractors, yard loaders	
	Basic machine incl.: Mechanical inclination adjustment (upper link), mechanical lateral displacement (plug-in by bolt), rubber protection cloth, parking stand, Danfoss OMS Hydr. motor, Brush ø 750 mm, Flat wire bunches	2.484
	Brush ø 750 mm, Rope wire bunches, plastic covered, screwable, 22 pcs. (Please note: For the retrofitting to rope wire bunches, another type of brush plate is required.)	347,-
1911	Attachment systems	
	Three-point linkage CAT I / II (see page 27)	404,-
	Attachment system for municipal utility vehicles (Multicar,)	404,-
	A-frame CAT Communal / 0 / I (see page 26)	301,-
	Wheel- / Yard loader attachment (quick-hitch)	476,-
	Fork-tines system, 150 x 60 mm	583,-
1911	Optional equipment	
	Guide wheel / support wheel , hight-adjustable: with castor 200 x 50 mm (< 0,4 m³ bucket capacity) with castor 250 x 80 mm (> 0,4 m³ bucket capacity)	281,- 375,-
	Speed regulation	148,-
	Hydr. inclination adjustment of the brush (1 additional double-acting control circuit necessary)	325,-
	Hydr. lateral displacement, stroke length 450 mm (1 additional double-acting control circuit necessary)	497,-
	Electro-magnetic switching 12 V, (6/2-way or 8/3-way control valve) for vehicles with only one or with two double-acting hydraulic control circuits	692,-
	 Water-spray system 12 V intermitting pump, switch board, 100 I water tank and rear 3-point linkage (CAT I / II) for the tank (H2O for rear mounting, only), 1 x spray nozzle or mounting on Hydro Drive, 1 x spray nozzle 	1.456,-
	Colour option acc. to RAL (RAL 2004 = standard)	244,-

IMPORTANT When ordering, please specify: The vehicle's quantity of hydraulic circuits and hydraulic power (l/min.)

1901	Weed brush WB 750	for excavators up to 6 t	
	Basic machine incl.: Mechanical inclination adjustment (upper l Brush ø 750 mm, Flat wire bunches	ink), rubber protection cloth, Danfoss OMS Hydr. motor,	2.114,-
	Brush ø 750 mm, Rope wire bunches , pla (Please note: For the retrofitting to rope w	nstic covered, screwable, 22 pcs. (surcharge) ire bunches, another type of brush plate is required.)	347,-
1901	Attachment systems		
	Quick-hitch for mini excavators (MS 01	/ MS 03, other attachment systems on request availble)	179,-
1901	Optional equipment		
	Colour option acc. to RAL (RAL 2004 = sta	ndard)	244,-
	_		

1941 Hydro Drive for venicles without sufficient oil capacity	1941	Hydro Drive	for vehicles without sufficient oil capacity
---	------	-------------	--

Basic machine incl.:

Oil tank with approx. 55 litres volume and oil sight glass for easy oil level check; oil filter for a good and lasting oil quality; internal hydraulic pump, drive via PTO shaft, PTO speed: 540 rpm, approx. 32 l/min at 130 bar -

1000 rpm, approx. 60 l/min at 130 bar -

Three-point linkage CAT I with screw bar (see page 27) other attachment systems on request

40,-Packaging (net) Our prices are ex works!





1192 L-SK snow blade			
WORKING WIDTH IN ANGLED POSITION	125 cm 107 cm	155 cm 133 cm	185 cm 160 cm
Standard equipment incl.: Spring flap segments with PU-lip (polyurethane), mechanical angling, side interceptors right/left, height adjustable skids, blade height 50 cm	956,-	1.079,-	1.200,-

192	Attachment systems			
	A-frame CAT Communal / 0 <i>(see page 26)</i> incl. pivoting part with screw-lip	509,-	509,-	509,
	and levelling	706,-	706,-	706,
,	Fhree-point linkage CAT I / II (see page 27) incl. pivoting part with screw-lip	641,-	641,-	641,
	and levelling	838,-	838,-	838,
	Fork-tines attachment, 150 x 50 mm incl. pivoting part with screw-lip	640,-	640,-	640,·
	and levelling	837,-	837,-	837,
	Attachment system for Tuchel-Trac TRIO incl. pivoting part with screw-lip	509,-	509,-	509,
	and levelling	706,-	706,-	706,
	Yard loader attachment incl. pivoting part with levelling and pendulum compensation	860,-	860,-	860,

1192	Options				
	Hydraulic angling (one double-acting hydraulic drive circuit required)		377,-	377,-	377,-
	Wheels ø 150 x 50 mm (instead of skids)	(price for 2 pcs.)	189,-	189,-	189,-
	Side-marker lamps (LED), prescribed to drive on public roads	(price for 2 pcs.)	260,-	260,-	260,-
	Signal flag holders	(price for 2 pcs.)	62,-	62,-	62,
	Signal flags	(price for 2 pcs.)	32,-	32,-	32,
	Colour option acc. to RAL (RAL 2004 = standard)		244,-	244,-	244,
	Packaging (net)		40,-	40,-	40,
	Our prices are ex works!				





1342	SK-K snow blade				
	WORKING WIDTH IN ANGLED POSITION	150 cm 132 cm	180 cm 159 cm	200 cm 176 cm	225 cm 198 cm
	Standard equipment incl.: stable frame incl. folding mechanism (to protect the blade against damage in case of barricades), PU-lip (polyurethane mechanical angling, side interceptors right and left, height adjustable wheels ø 200 x 50 mm, blade height 70 cm), 1.637,-	1.872,-	1.989,-	2.270,-
	Steel lip, blade height 70 cm (surcharge)	361,-	407,-	459,-	507,-

1342	Attachment systems				
	Three-point linkage CAT I / II (see page 27); incl. pivoting part with screw-lip and levelling	862,-	862,-	862,-	862,-
	A-frame CAT Communal / 0 (see page 26); incl. pivoting part with screw-lip and levelling	827,-	827,-	827,-	827,-
	A-frame CAT I (see page 26); incl. pivoting part with screw-lip and levelling	862,-	862,-	862,-	862,-
	Fork-tines attachment 150 x 50 mm; incl. pivoting part with screw-lip and levelling	1.131,-	1.131,-	1.131,-	1.131,-
	Yard loader attachment / quick-hitch incl. pivoting part with levelling (small roller-floating system) for				
	small wheel loaders, only (up to 0,8 m³ bucket capacity)	1.266,-	1.266,-	1.266,-	1.266,-
	Attachment plate for public utility vehicles incl. pivoting part and levelling				
	(Kommobil / Multicar / Lifting-system on vehicle side required)	990,-	990,-	990,-	990,-

Hydraulic angling					
(one double-acting hydraulic drive circuit required)		516,-	516,-	516,-	
Hydraulic angling with pressure control valve					
(one double-acting hydraulic drive circuit required)		693,-	693,-	693,-	
Extra strong wheels ø 200 x 50 mm, steel-welded	(price for 2 pcs.)	216,-	216,-	216,-	
Side-marker lamps (LED), prescribed to drive on public roads	(price for 2 pcs.)	260,-	260,-	260,-	
Signal flag holders	(price for 2 pcs.)	62,-	62,-	62,-	
Signal flags	(price for 2 pcs.)	32,-	32,-	32,-	
Colour option acc. to RAL (RAL 2004 = standard)		244,-	244,-	244,-	

Packaging (net)	40,-	40,-	40,-	40,-
Our prices are ex works!				



Our prices are ex works!



1342	SK-F snow blade				
	WORKING WIDTH IN ANGLED POSITION	150 cm 132 cm	180 cm 154 cm	200 cm 176 cm	225 cm 198 cm
	Standard equipment incl.: Stable frame incl. spring flap segments, mechanical angling, side interceptors right and left, infinitely height adjustable wheels ø 200 x 50 mm				
	 PU-lip (polyurethane), blade height 70 cm communal lip (highly wear resistant rubber lip with corundum inlay), blade heigt 75 cm 	1.552,- 2.067,-	1.712,- 2.309,-	1.887,- 2.573,-	2.219,- 2.987,-
	Steel lip, blade height 70 cm (surcharge, goes on top of basic price for PU-lip)	361,-	407,-	459,-	507,-

Three-point linkage CAT I / II (see page 27); incl. pivoting part with screw-lip and levelling	862,-	862,-	862,-	862,
A-frame CAT Communal / 0 (see page 26); incl. pivoting part with screw-lip and levelling	827,-	827,-	827,-	827,
A-frame CAT I (see page 26); incl. pivoting part with screw-lip and levelling	862,-	862,-	862,-	862
Fork-tines attachment 150 x 50 mm; incl. pivoting part with screw-lip and levelling	1.131,-	1.131,-	1.131,-	1.131,
Yard loader attachment / quick-hitch incl. pivoting part and levelling (small roller-floating system) for				
small wheel loaders, only (up to 0,8 m³ bucket capacity)	1.266,-	1.266,-	1.266,-	1.266,-
Attachment plate for public utility vehicles				
(Kommobil / Multicar / Lifting-system on vehicle side required)	990,-	990,-	990,-	990

1342	Options					
	Hydraulic angling		546	-16		
	(one double-acting hydraulic drive circuit required)		516,-	516,-	516,-	516,-
	Hydraulic angling with pressure control valve					
	(one double-acting hydraulic drive circuit required)		693,-	693,-	693,-	693,-
	Extra strong wheels ø 200 x 50 mm, steel-welded	(price for 2 pcs.)	216,-	216,-	216,-	216,-
	Side-marker lamps (LED), prescribed to drive on public roads	(price for 2 pcs.)	260,-	260,-	260,-	260,-
	Signal flag holders	(price for 2 pcs.)	62,-	62,-	62,-	62,-
	Signal flags	(price for 2 pcs.)	32,-	32,-	32,-	32,-
	Colour option acc. to RAL (RAL 2004 = standard)		244,-	244,-	244,-	244,-
	Packaging (net)		40,-	40,-	40,-	40,-





1371	L-SF snow blade					
	WORKING WIDTH IN ANGLED POSITION	200 cm 173 cm	225 cm 194 cm	250 cm 215 cm	275 cm 237 cm	300 cm 258 cm
	Basic equipment incl.: Stable frame, incl. spring flap segments, mechanical angling, side interceptors right and left, infinitely height adjustable wheels ø 200 x 80 mm					
	 PU-lip (polyurethane), blade height 82 cm communal lip (highly wear resistant rubber lip with corundum inlay), blade height 87 cm 	2.561,- 3.248,-	2.686,- 3.345,-	2.853,- 3.715,-	3.043,- 3.982,-	3.357,- 4.390,-
	Steel lip, blade height 82 cm (surcharge, goes on top of basic price for PU-lip)	459,-	507,-	557,-	617,-	670,-

Wheel loader- / telescopic loader attachment system (quick-hitch)					
incl. pivoting part with roller-floating tunnel (2-D levelling) and height indicator					
(shows mid-position in roller-floating tunnel)	1.616,-	1.616,-	1.616,-	1.616,-	
Attachment plate incl. lifting system					
incl. pivoting part, lifting cylinder with pressure limit valve (double-acting control valve required),					
levelling and pendulum compensation for an optimum bottom guidance and transport securing,					
suitable for Unimog front loader plate DIN 76060:					
 shape B (size 3) incl. fastening via pivoting screws M30 or clamping screws M24 					
• shape A (size 5) incl. fastening via pivoting screws M30	2.505,-	2.505,-	2.505,-	2.505,-	
Three-point linkage CAT I / II (see page 27) incl. pivoting part					
• incl. screw-lip for rigid attachment	1.065,-	1.065,-	1.065,-	1.065,-	•
• incl. levelling	1.713,-	1.713,-	1.713,-	1.713,-	•
 incl. roller-floating tunnel (2-D levelling) and height indicator 	1.509,-	1.509,-	1.509,-	1.509,-	
A-frame CAT I (see page 26) incl. pivoting part					
• incl. screw-lip for rigid attachment	992,-	992,-	992,-	992,-	
• incl. levelling	1.639,-	1.639,-	1.639,-	1.639,-	
 incl. roller-floating tunnel (2-D levelling) and height indicator 	1.446,-	1.446,-	1.446,-	1.446,-	
Fork-tines attachment 150 x 50 mm; incl. pivoting part with screw-lip for rigid attachment	1.000	1.000	1.000	1.000	
• incl. levelling	1.647,-	1.647,-	1.647,-	1.647,-	

'1	Options						
	Hydraulic angling, incl. two hydraulic cylinders						
	(one double-acting hydraulic drive circuit required)		760,-	760,-	760,-	760,-	760
	Hydraulic angling incl. pressure control valve						
	recommended for a working width from 250 cm,						
	(one double-acting hydraulic drive circuit required)		968,-	968,-	968,-	968,-	968
	Pressure retention valve (often at a Merlo; is required in addition to the hydraulic						
	angling, if there is no pressure retention valve in the hydraulic system of the vehicle)	(surcharge)	288,-	288,-	288,-	288,-	288
	Extra strong wheels Ø 250 x 80 mm	(price for 2 pcs.)	262,-	262,-	262,-	262,-	262
	Snow guide cloth (for a good visibility for the driver)		458,-	473,-	487,-	502,-	520
	Side-marker lamps; (LED), prescribed to drive on public roads	(price for 2 pcs.)	260,-	260,-	260,-	260,-	260
	Signal flag holders	(price for 2 pcs.)	62,-	62,-	62,-	62,-	62
	Signal flags	(price for 2 pcs.)	32,-	32,-	32,-	32,-	32
	Colour option acc. to RAL (RAL 2004 = standard)		244,-	244,-	244,-	244,-	244

Packaging (net)	40,-	40,-	40,-	40,-	40,-
Our prices are ex works!					





1332	SF snow blade					
	WORKING WIDTH IN ANGLED POSITION	250 cm 215 cm	275 cm 237 cm	300 cm 258 cm	325 cm 280 cm	350 cm 301 cm
	Standard equipment incl.: Spring flap segments, mechanical angling, interceptors right and left, height adjustable wheels ø 250 x 80 m	ım				
	 PU-lip (polyurethane), blade height 103 cm Communal lip (highly resistant rubber wear lip incl. corundum inlay) blade height 108 cm 	3.339,- 4.197,-	3.529,- 4.464,-	3.902,- 4.930,-	4.140,- 5.249,-	4.329,- 5.528,-
	Steel lip, blade height 103 cm (surcharge goes on top of basic price for PU-lip)	553,-	614,-	667,-	726,-	792,-

Wheel loader / telescopic loader attachment (quick-hitch) incl. pivoting part with roller-floating tunnel					
and height indication (shows mid-position in roller-floating tunnel)	1.616,-	1.616,-	1.616,-	1.616,-	1
Attachment plate incl. lifting system					
incl. pivoting part, lifting cylinder with pressure limit valve (double-acting control valve required),					
levelling and pendulum compensation for an optimum bottom guidance and transport securing, suitable for Unimog front loader plate DIN 76060:					
• shape B (size 3) incl. fastening via pivoting screws M30 or clamping screws M24					
• shape A (size 5) incl. fastening via pivoting screws M30	2.505,-	2.505,-	2.505,-	2.505,-	2
Three-point linkage CAT I / II (see page 27) incl. pivoting part					
• incl. screw-lip for rigid attachment	1.065,-	1.065,-	1.065,-	1.065,-	1
• incl. levelling	1.713,-	1.713,-	1.713,-	1.713,-	1
• incl. roller-floating tunnel and height indicator	1.509,-	1.509,-	1.509,-	1.509,-	1
A-frame CAT I (see page 26) incl. pivoting part					
• incl. screw-lip for rigid attachment	992,-	992,-	992,-	992,-	
• incl. levelling	1.639,-	1.639,-	1.639,-	1.639,-	1
• incl. roller-floating tunnel and height indicator	1.446,-	1.446,-	1.446,-	1.446,-	1
Fork-tines attachment 150 x 50 mm; incl. pivoting part with screw-lip for rigid attachment	1.000,-	1.000,-	1.000,-	1.000,-	1
• incl. levelling	1.647,-	1.647,-	1.647,-	1.647,-	1

32	Options						
	Hydraulic angling						
	incl. two hydraulic cylinders (one double-acting hydraulic drive circuit required)		760,-	760,-	760,-	760,-	760
	Hydraulic angling incl. pressure control valve,						
	(1 double-acting hydraulic drive circuit required)		968,-	968,-	968,-	968,-	96
	Pressure retention valve (often at a Merlo; is required in addition to the hydraulic						
	angling, if there is no pressure retention valve in the hydraulic system of the vehicle)	(surcharge)	288,-	288,-	288,-	288,-	288
	Skids	(price for 2 pcs.)	860,-	860,-	860,-	860,-	86
	Heavy-duty wheels (CSE) Ø 306 x 116 mm	(price for 2 pcs.)	677,-	677,-	677,-	677,-	67
	Snow guide cloth (for a good visibility for the driver)		487,-	502,-	520,-	534,-	54
	Side-marker lamps (LED); prescribed to drive on public roads	(price for 2 pcs.)	260,-	260,-	260,-	260,-	26
	Signal flag holders	(price for 2 pcs.)	62,-	62,-	62,-	62,-	6
	Signal flags	(price for 2 pcs.)	32,-	32,-	32,-	32,-	3
	Colour option acc. to RAL (RAL 2004 = standard)		244,-	244,-	244,-	244,-	24

Packaging (net)	40,-	40,-	40,-	40,-	40,-
Our prices are ex works!					





1322	VARIO snow plough						
	Clearing width V-shape Clearing width Y-shape Clearing width in angled position Standard equipment incl.: stable frame with two hydraulically adjustable, flexible blades, incl. overcharge securing via nitrogen bubbles (two double-acting hydraulic drive circuits required), spring flap segments incl. folding mechanism (to protect the snow plough against damage, in case of barricades), side interceptors right and left, infinitely height adjustable wheels Ø 200 x 50 mm (from 260 cm: Ø 250 x 80 mm), snow plough height: see brochure	150 cm 135 cm 135 cm 135 cm	180 cm 161 cm 160 cm 161 cm	210 cm 199 cm 193 cm 196 cm	260 cm 226 cm 222 cm 224 cm	320 cm 273 cm 257 cm 265 cm	370 cm 281 cm 320 cm 300 cm
	 PU-lip (polyurethane) Communal lip (highly resistant rubber lip with corundum inlay) 	2.813,- 3.215,-	3.158,- 3.583,-	3.704,- 4.165,-	4.643,- 5.281,-	5.194,- 5.796,-	5.998,- 6.812,-
	Steel lip (surcharge goes on top of basic price for PU-lip)	275,-	330,-	385,-	463,-	569,-	651,-

Attachment systems						
Three-point linkage CAT I / II (see page 27); incl. pivoting part						
 incl. screw-lip for rigid mounting 	956,-	956,-	1.099,-	1.099,-	1.099,-	1.2
• incl. levelling	1.575,-	1.575,-	1.729,-	1.729,-	1.729,-	1.8
 incl. roller-floating tunnel and height indicator 	1.674,-	1.674,-	1.844,-	1.844,-	1.844,-	2.0
A-frame CAT I (see page 26); incl. pivoting part						
• incl. screw-lip for rigid mounting	883,-	883,-	1.025,-	1.025,-	1.025,-	1.2
• incl. levelling	1.385,-	1.385,-	1.527,-	1.527,-	1.527,-	1.6
• incl. roller-floating tunnel and height indicator	1.476,-	1.476,-	1.631,-	1.631,-	1.631,-	1.7
Fork-tines attachment, 150 x 50 mm	1.000,-	1.000,-	1.142,-	1.142,-	1.142,-	1.3
• incl. levelling	1.618,-	1.618,-	1.772,-	1.772,-	1.772,-	1.9
Surcharge for bigger fork-tines (200 x 100 mm)	172,-	172,-	172,-	172,-	172,-	1
Yard loader- / wheel loader- / telescopic loader attachment (quick-hitch system)						
incl. pivoting part with roller floating tunnel and height						
indication (shows mid-position in roller-floating tunnel)	1.699,-	1.699,-	1.869,-	1.869,-	1.869,-	2.0
Attachment plate for communal vehicles						
(Kommobil / Multicar / Lifting-system on vehicle-side required)						
• incl. screw-lip for rigid mounting	791,-	791,-				
• incl. levelling	1.410,-	1.410,-				-
Attachment plate incl. lifting-device						
incl. pivoting part, lifting-cylinder with pressure limit (double-acting hydraulic drive						
circuit required), levelling and pendulum compensation for an optimum bottom						
guidance and transport securing						
suitable for Unimog front lader plate DIN 76060:						
 shape B (size 3) incl. fastening via pivoting screws M30 or clamping screws M24 						
 shape A (size 5) incl. fastening via pivoting screws M30 			2.505,-	2.505,-	2.505,-	2.5

1322	Options							
	Perfect control (only 12/24 volt plugs for switch box) blades adj position right / left, respectively from Y- to V-shape in one opera							
l	(only one double-acting hydraulic drive circuit required)		1.106,-	1.106,-	1.106,-	1.106,-	1.106,-	1.106,-
	Electro-magnetic commutator 12/24 V for vehicles with only one double-acting hydraulic drive	circuit	692,-	692,-	692,-	692,-	692,-	692,-
	Skids	(price for 2 pcs.)	860,-	860,-	860,-	860,-	860,-	860,-
	Extra stable wheels ø 200 x 80 mm steel-welded, for a width from 260 cm Heavy-duty wheels (CSE) Ø 306 x 116 mm	m (price for 2 pcs.)	251,-	251,-	251,-	677,-	677,-	677,-
	Side-marker lamps (LED); prescribed for driving on public roads	(price for 2 pcs.)	260,-	260,-	260,-	260,-	260,-	260,-
	Signal flag holders	(price for 2 pcs.)	62,-	62,-	62,-	62,-	62,-	62,-
	Signal flags	(price for 2 pcs.)	32,-	32,-	32,-	32,-	32,-	32,-
	Colour option acc. to RAL (RAL 2004 = standard)		244,-	244,-	244,-	244,-	244,-	244,-

Packaging (net)	40,-	40,-	40,-	40,-	40,-	40,-
Our prices are ex works!						





1301 Salt speader TS 120 / 200

	120 Litres	200 Litres
Basic equipment incl.:		
- 12 volt operation, ideal for vehicles with little or no hydraulic power		
- Central control unit, allows comfortable control of the spreading width and quantity from the driver's seat		
- Equipped with agitator (supported on both sides) as standard, for loosening and improvement of the salt flow, avoids bridging		
- Freely adjustable rotation speed, ensures the optimum dosage		
- Completely made of 2.5 mm stainless steel, for a long life		
- Plastic container with level indicator and intervention protection incl. loss-safe hinged lid		
- Central setting of throwing blade, for adjusting the spreading pattern		
- Spreading width up to 6 m	2.274	2.596

1301	Attachment systems		
	Screw-on bracket - Tow bar hitch for wheel / yard loaders or forklifts , height-adjustable; allows an easy attachment and tilting of the salt spreader, without having to dismount the tow coupling	577,-	577,-
	Three-point linkage CAT I / II / 1N (see page 27)	206,-	206,-
	A-frame	248,-	248,-

1301	Options		
	Lighting unit LED 12/24 V, adjustable, with indicator and brake/ rear light funtion	404,-	404,-

Packaging (net)		40,-	40,-
Our prices are ex	works!		





1601 Basic equipment / Specifications

Basic machine, ready for immediate operation, width 92,5 cm incl.:

- Two double-acting hydraulic drive circuit
- Leakage port
- Hydraulic lifting-system for various tools
- Three pneumatic wheels (field-tyres)
- **GFK-bonnet**, incl. swivelling system
- Kubota Diesel engine
- Hydraulic oil flow: 25 l/min at 3200 rpm
- 2 cylinder (water-cooled)
- 10,3 kW (14 HP) at 3200 rpm
- Hour meter
- Turning radius (cm): 92/146 (inner/outer)
- Electric start
- Two driving speeds
- Forward / backwards
- Hydraulic all-wheel drive
- Hydraulic steering
- Quick-hitch system on the carrier-vehicle side for tools

Total price 13.452,-

1601 TRIO 3 cylinder Basic equipment / Specifications

Basic machine, as described above, but with:

• Kubota Diesel engine, 3 cylinder (water-cooled), 14.9 kW (20 HP) at 3600 rpm

Total price 14.408,-

01	Optional equipment			
	Lawn tyres for gra	371		
	Rear weights 60 kg	461		
	Rollover bar	975		
	Weather protection roof, transparent (delivery in combination with rollbar, only) Towing device (tow coupling with ball head) LED working lights, front and rear		349	
			242	
			35	
	Tyre fill	 with magnesium chloride to weight the vehicle with polyurethane (PU), serves as a protection against flat tyres 	108,-/ 187,-/	
	Motor preheating	system, 230 V	31	
	Hydraulic upper link , ideal for working with the high-dump bucket, 1 double-acting hydraulic drive circuit required - not suitable for bedding tools		33	
	Colour option, acc. to RAL (RAL 2004 = standard)			

Packaging Tuchel-Trac, for initial equipment, for 3 tools max. (net)	70,-
Our prices are ex works!	





Tools

Bedding tool "F" (automatic fill) Bedding tool "F" (manual fill)	Basic container 450 liters, conveyor with hydraulic drive (32 ccm engine), adjustable external dosing plate, agitor shaft as prevention of material bridging, infinitely variable speed adjustment of the agitator shaft and the conveyor (for a more precise regulation of the spreading portion); Agitator shaft for bedding tools without side brush: - 7 straight agitator blades, 2 outer cranked agitator blades (recommended for heavy spreading material; deep-bed cubicles) Agitator blade for bedding tools with side brush (price for side brush see here below): - 8 cranked agitator blades (7 straight agitator blades, loose), container with metal sheet insert inside, additional option for doosing; (recommended for light spreading material; high-bed cubicles) (Further options for initial equipment possible upon former agreement with the technical department/sales departme • Quick-hitch for Trio (auto fill) incl. tipping device • Quick-hitch for Trio (manual fill): rigid and direct mounting on the Trio • Cover plate to protect the bedding material against humidity (also suitable for top frames for basic contain • Slurry scraper, working width 145 cm • Side brush ø 750 mm, 100% PP (for high-bed cubicles in cowhouses) • hydraulic adjustment via hydraulic cylinder, incl. tipping device • Side brush ø 850 mm, 100% PP (for high-bed cubicles) • Container extension (to increase fill capacity) • + 170 liters (total capacity 620 liters) for light material • + 375 liters (total capacity 825 liters) for light material (restricted visibility for the operator) • Quick-hitch adaptor for TRIO (recommended for heavy bedding material: tyres with PU-fill - see page 22)	ent) 1.127,
Bedding tool "F"	agitator shaft and the conveyor (for a more precise regulation of the spreading portion); Agitator shaft for bedding tools without side brush: - 7 straight agitator blades, 2 outer cranked agitator blades (recommended for heavy spreading material; deep-bed cubicles) Agitator blade for bedding tools with side brush (price for side brush see here below): - 8 cranked agitator blades (7 straight agitator blades, loose), container with metal sheet insert inside, additional option for doosing; (recommended for light spreading material; high-bed cubicles) (Further options for initial equipment possible upon former agreement with the technical department/sales departme • Quick-hitch for Trio (auto fill) incl. tipping device • Quick-hitch for Trio (manual fill): rigid and direct mounting on the Trio • Cover plate to protect the bedding material against humidity (also suitable for top frames for basic contain • Slurry scraper, working width 145 cm • Side brush ø 750 mm, 100% PP (for high-bed cubicles in cowhouses) • hydraulic adjustment via hydraulic cylinder, incl. tipping device • Side brush ø 850 mm, 100% PP (for high bed cubicles) • Container extension (to increase fill capacity) • + 170 liters (total capacity 620 liters) for light material • + 375 liters (total capacity 825 liters) for light material (restricted visibility for the operator) • Quick-hitch adaptor for TRIO (recommended for heavy bedding material: tyres with PU-fill - see page 22)	ent) 1.127,
_	Agitator shaft for bedding tools without side brush: 7 straight agitator blades, 2 outer cranked agitator blades (recommended for heavy spreading material; deep-bed cubicles) Agitator blade for bedding tools with side brush (price for side brush see here below): 8 cranked agitator blades (7 straight agitator blades, loose), container with metal sheet insert inside, additional option for doosing; (recommended for light spreading material; high-bed cubicles) (Further options for initial equipment possible upon former agreement with the technical department/sales departme Quick-hitch for Trio (auto fill) incl. tipping device Quick-hitch for Trio (manual fill): rigid and direct mounting on the Trio Cover plate to protect the bedding material against humidity (also suitable for top frames for basic contain Slurry scraper, working width 145 cm Side brush ø 750 mm, 100% PP (for high-bed cubicles in cowhouses) hydraulic adjustment via hydraulic cylinder, incl. tipping device Side brush ø 850 mm, 100% PP (for high bed cubicles) Container extension (to increase fill capacity) + 170 liters (total capacity 620 liters) for light material + 375 liters (total capacity 825 liters) for light material (restricted visibility for the operator) Quick-hitch adaptor for TRIO (recommended for heavy bedding material: tyres with PU-fill - see page 22)	ent)
_	- 7 straight agitator blades, 2 outer cranked agitator blades (recommended for heavy spreading material; deep-bed cubicles) Agitator blade for bedding tools with side brush (price for side brush see here below): - 8 cranked agitator blades (7 straight agitator blades, loose), container with metal sheet insert inside, additional option for doosing; (recommended for light spreading material; high-bed cubicles) (Further options for initial equipment possible upon former agreement with the technical department/sales departme • Quick-hitch for Trio (auto fill) incl. tipping device • Quick-hitch for Trio (manual fill): rigid and direct mounting on the Trio • Cover plate to protect the bedding material against humidity (also suitable for top frames for basic contain • Slurry scraper, working width 145 cm • Side brush ø 750 mm, 100% PP (for high-bed cubicles in cowhouses) • hydraulic adjustment via hydraulic cylinder, incl. tipping device • Side brush ø 850 mm, 100% PP (for high bed cubicles) • Container extension (to increase fill capacity) • + 170 liters (total capacity 620 liters) for light material • + 375 liters (total capacity 825 liters) for light material (restricted visibility for the operator) • Quick-hitch adaptor for TRIO (recommended for heavy bedding material: tyres with PU-fill - see page 22)	ent)
_	(recommended for heavy spreading material; deep-bed cubicles) Agitator blade for bedding tools with side brush (price for side brush see here below): - 8 cranked agitator blades (7 straight agitator blades, loose), container with metal sheet insert inside, additional option for doosing; (recommended for light spreading material; high-bed cubicles) (Further options for initial equipment possible upon former agreement with the technical department/sales departme • Quick-hitch for Trio (auto fill) incl. tipping device • Quick-hitch for Trio (manual fill): rigid and direct mounting on the Trio • Cover plate to protect the bedding material against humidity (also suitable for top frames for basic contain • Slurry scraper, working width 145 cm • Side brush ø 750 mm, 100% PP (for high-bed cubicles in cowhouses) • hydraulic adjustment via hydraulic cylinder, incl. tipping device • Side brush ø 850 mm, 100% PP (for high bed cubicles) • Container extension (to increase fill capacity) • + 170 liters (total capacity 620 liters) for light material • + 375 liters (total capacity 825 liters) for light material (restricted visibility for the operator) • Quick-hitch adaptor for TRIO (recommended for heavy bedding material: tyres with PU-fill - see page 22)	ent)
_	Agitator blade for bedding tools with side brush (price for side brush see here below): - 8 cranked agitator blades (7 straight agitator blades, loose), container with metal sheet insert inside, additional option for doosing; (recommended for light spreading material; high-bed cubicles)	ent) 1.127,
_	- 8 cranked agitator blades (7 straight agitator blades, loose), container with metal sheet insert inside, additional option for doosing; (recommended for light spreading material; high-bed cubicles)	ent) 1.127,
_	additional option for doosing; (recommended for light spreading material; high-bed cubicles) (Further options for initial equipment possible upon former agreement with the technical department/sales departme • Quick-hitch for Trio (auto fill) incl. tipping device • Quick-hitch for Trio (manual fill): rigid and direct mounting on the Trio • Cover plate to protect the bedding material against humidity (also suitable for top frames for basic contain • Slurry scraper, working width 145 cm • Side brush ø 750 mm, 100% PP (for high-bed cubicles in cowhouses) • hydraulic adjustment via hydraulic cylinder, incl. tipping device • Side brush ø 850 mm, 100% PP (for high bed cubicles) • Container extension (to increase fill capacity) • + 170 liters (total capacity 620 liters) for light material • + 375 liters (total capacity 825 liters) for light material (restricted visibility for the operator) • Quick-hitch adaptor for TRIO (recommended for heavy bedding material: tyres with PU-fill - see page 22)	ent) 1.127,
_	(Further options for initial equipment possible upon former agreement with the technical department/sales departme • Quick-hitch for Trio (auto fill) incl. tipping device • Quick-hitch for Trio (manual fill): rigid and direct mounting on the Trio • Cover plate to protect the bedding material against humidity (also suitable for top frames for basic contain • Slurry scraper, working width 145 cm • Side brush ø 750 mm, 100% PP (for high-bed cubicles in cowhouses) • hydraulic adjustment via hydraulic cylinder, incl. tipping device • Side brush ø 850 mm, 100% PP (for high bed cubicles) • Container extension (to increase fill capacity) • + 170 liters (total capacity 620 liters) for light material • + 375 liters (total capacity 825 liters) for light material (restricted visibility for the operator) • Quick-hitch adaptor for TRIO (recommended for heavy bedding material: tyres with PU-fill - see page 22)	ent) 1.127,
_	 Quick-hitch for Trio (auto fill) incl. tipping device Quick-hitch for Trio (manual fill): rigid and direct mounting on the Trio Cover plate to protect the bedding material against humidity (also suitable for top frames for basic contain Slurry scraper, working width 145 cm Side brush ø 750 mm, 100% PP (for high-bed cubicles in cowhouses) hydraulic adjustment via hydraulic cylinder, incl. tipping device Side brush ø 850 mm, 100% PP (for high bed cubicles) Container extension (to increase fill capacity) + 170 liters (total capacity 620 liters) for light material + 375 liters (total capacity 825 liters) for light material (restricted visibility for the operator) Quick-hitch adaptor for TRIO (recommended for heavy bedding material: tyres with PU-fill - see page 22) 	1.127,- 427,- er)
_	 Quick-hitch for Trio (manual fill): rigid and direct mounting on the Trio Cover plate to protect the bedding material against humidity (also suitable for top frames for basic contain Slurry scraper, working width 145 cm Side brush ø 750 mm, 100% PP (for high-bed cubicles in cowhouses) hydraulic adjustment via hydraulic cylinder, incl. tipping device Side brush ø 850 mm, 100% PP (for high bed cubicles) Container extension (to increase fill capacity) + 170 liters (total capacity 620 liters) for light material + 375 liters (total capacity 825 liters) for light material (restricted visibility for the operator) Quick-hitch adaptor for TRIO (recommended for heavy bedding material: tyres with PU-fill - see page 22) 	
_	 Cover plate to protect the bedding material against humidity (also suitable for top frames for basic contain Slurry scraper, working width 145 cm Side brush ø 750 mm, 100% PP (for high-bed cubicles in cowhouses) hydraulic adjustment via hydraulic cylinder, incl. tipping device Side brush ø 850 mm, 100% PP (for high bed cubicles) Container extension (to increase fill capacity) + 170 liters (total capacity 620 liters) for light material + 375 liters (total capacity 825 liters) for light material (restricted visibility for the operator) Quick-hitch adaptor for TRIO (recommended for heavy bedding material: tyres with PU-fill - see page 22) 	er)
_	Slurry scraper, working width 145 cm Side brush ø 750 mm, 100% PP (for high-bed cubicles in cowhouses) hydraulic adjustment via hydraulic cylinder, incl. tipping device Side brush ø 850 mm, 100% PP (for high bed cubicles) Container extension (to increase fill capacity) + 170 liters (total capacity 620 liters) for light material + 375 liters (total capacity 825 liters) for light material (restricted visibility for the operator) Quick-hitch adaptor for TRIO (recommended for heavy bedding material: tyres with PU-fill - see page 22)	
_	Side brush ø 750 mm, 100% PP (for high-bed cubicles in cowhouses) hydraulic adjustment via hydraulic cylinder, incl. tipping device Side brush ø 850 mm, 100% PP (for high bed cubicles) Container extension (to increase fill capacity) + 170 liters (total capacity 620 liters) for light material + 375 liters (total capacity 825 liters) for light material (restricted visibility for the operator) Quick-hitch adaptor for TRIO (recommended for heavy bedding material: tyres with PU-fill - see page 22)	1.449,- 1.557,- 161,- 281,-
_	hydraulic adjustment via hydraulic cylinder, incl. tipping device Side brush ø 850 mm, 100% PP (for high bed cubicles) Container extension (to increase fill capacity) + 170 liters (total capacity 620 liters) for light material + 375 liters (total capacity 825 liters) for light material (restricted visibility for the operator) Quick-hitch adaptor for TRIO (recommended for heavy bedding material: tyres with PU-fill - see page 22)	1.557,- 161,- 281,-
_	Side brush ø 850 mm, 100% PP (for high bed cubicles) Container extension (to increase fill capacity) + 170 liters (total capacity 620 liters) for light material + 375 liters (total capacity 825 liters) for light material (restricted visibility for the operator) Quick-hitch adaptor for TRIO (recommended for heavy bedding material: tyres with PU-fill - see page 22)	1.557,- 161,- 281,-
_	Container extension (to increase fill capacity) + 170 liters (total capacity 620 liters) for light material + 375 liters (total capacity 825 liters) for light material (restricted visibility for the operator) Quick-hitch adaptor for TRIO (recommended for heavy bedding material: tyres with PU-fill - see page 22)	161,- 281,-
_	+ 375 liters (total capacity 825 liters) for <u>light</u> material (restricted visibility for the operator) • Quick-hitch adaptor for TRIO (recommended for heavy bedding material: tyres with PU-fill - see page 22)	281,-
_	Quick-hitch adaptor for TRIO (recommended for heavy bedding material: tyres with PU-fill - see page 22)	
_	(recommended for heavy bedding material: tyres with PU-fill - see page 22)	232,-
_		
_	Racic container 160 liters, incl. worm conveyor conveyor helt with hydraulic drive (22 ccm engine)	
_		
(IIIaiiuai IIII)		
*		5 194 -
	• • • •	
		1.547,-
	Quick-hitch adaptor for TRIO (allows a quick change of the various working tools)	232,-
Slurry scraper		065
		•
		223,
		1.182,-
Dubbar blada	Width 1600 mans budraulically adjustable (2 cylinder)	1 400
Rubber blade	width 1000 mm, rigurauncany adjustable (z cylinder)	1.406,-
Food turner	110 cm incl. quick-hitch, hydraulic capacity from 20 to 50 l/min max. at 160 bar	
	·	
		227,-
		950 -
	Tara todaci acacimieni mei. neigit compensación na paranetogram	
Road sweeper	Simplex 120 cm	(see page 4)
Snow blade	L-SK 125 cm	(see page 15)
Radial brush	ø 1200 mm. 100 % PP. incl. rubber curtain for swath sweeping and guick-hitch	1.616
	2 -20 -111, 100 /0 1, 101 100 201 сатам 10 31 акт 31 осругу ата 4 акт 110 акт 4 акт 110 акт	
Mulching mower	110 cm ; 2 mulching blades; hydraulic drive via one hydraulic motor per blade,	
	3-D levelling; required oil volume: 25 liters at 150 bar; incl. quick-hitch for TRIO	2.443,-
Weed brush	Ø 750 mm, Brush type: 100 % flat wire	1.357 -
		,
	2 height-adjustable support wheels 150 x 50 mm,	
	anti-clockwise/ clockwise rotation with mechanical inclination adjustment of the brush,	
	variable rubber protection cloth	
High-dump bucket	width: 102 cm, for light materials; volume: 210 l, hydraulic dumping, optimal with hydraulic top link on the TRIO (see	page 22) 1.428,-
S	Rubber blade Food turner Road sweeper Snow blade Radial brush Mulching mower	incl. infinitely variable speed adjustment of worm conveyer and conveyor belt (for a more precise regulation of the spreading portion) Extra charge TRIO hitch-system • Liquid manure scraper, working width 145 cm • Side brush o 750 mm, 100% PP (for high-bed cubicles in cowhouses) • hydraulic adjustment via hydraulic cylinder, Incl. tipping device • Side brush o 850 mm, 100 % PP (for high-bed cubicles) • Quick-hitch adaptor for TRIO (allows a quick change of the various working tools) **Side brush o 850 mm, 100 % PP (for high-bed cubicles) • Quick-hitch adaptor for TRIO (allows a quick change of the various working tools) **Jordinal Carpital Car

Packaging tool (net)

40,-

Our prices are ex works!





1675 Basic equipment / Specifications "MINI 2 M"

Basic machine incl.:

(width: 830 mm, height: 1260 mm, length: 1670 mm, weight 250 kg)

Ready for immediate operation, equipped with:

- Briggs & Stratton Series 950E, 1-cylinder air-cooled petrol engine
- E-Starter and reversing starter
- 4,9 kW (6,6 HP / 3600 rpm)
- Hydrostatic front wheel drive via V-belt
- Forward: 6,3 km/h, backwards: 5,5 km/h
- Parking brake operated via hand lever
- Mechanical steering via guiding linkageTurning radius 490 mm (inner)
- Three pneumatic tyres (field tyres)
- Guard bracket for rear wheel
- Mechanical lifting-device incl. quick-hitch
- Hour meter
- Splash-proof ignition lock

4.141,-

1675 Basic equipment / Specifications "MINI 2 H"

Basic machine incl.:

(width: 835 mm, height: 1260 mm, length: 1690 mm, weight: 280 kg)

As described above, but with:

- Honda GXV 340, 1-cylinder air-cooled petrol engine
- 6,6 kW (9 HP / 3600 rpm)
- Forward: 6,3 km/h, backwards: 5,5 km/h
- 1 x double-acting hydraulic drive circuit
- Hydraulic lifting-device incl. quick-hitch
- Single-acting lifting unit in floating position for levelling

Packaging Tuchel-Trac MINI, for initial equipment only, for 3 tools max. (net)

Packaging Tools, for retrofittings only (net)

Our prices are ex works!

- Working hydraulic: 9,8 l/min at 180 bar
- 16,5 liters Hydraulic tank

6.045,-

70,-

30,-/pc.

1440	10013

Tools

75	Tyre fill with polyurethane (PU), serves as a protection against flat tyres and for improved traction		123,-/p
	Slurry scraper 105 cm, V-shaped, wear-resistant PU-double-lips (polyurethane), ensure simple & easy cleaning of slatted floors, even in the narrowest space		469
	Slurry scraper 105 cm, (equipment as described above) incl. side brush ø 600 mm , 100% PP, mounted on the slurry scraper, with hydraulically swiveling, height is mechanically adjustable	(only for H)	1.447
	Fodder push blade / snow blade 135 cm, right and left swiveling, incl. wear-resistant clearing lip, to lay fodder and to clean the feed table simoultaneously; applicable also for snow clearance		490
	Fodder push blade / snow blade 135 cm, (equipment as described above) incl. hydraulic angling	(only for H)	749
	Sweeper 100 cm, brush Ø 320 mm, 100 % PP, wheels Ø 140 mm, internal hydraulic motor, incl. splash guard for simple sweeping application, levelling • Hopper, mechanical emptying, incl. simple sweeping mode	(nur für H)	1.01
	Bedding tool "EL" with electric drive (24 V), volume 48 litres , battery-powered, max. time limit 30 mins, incl. charger.; for materials such as: sawdust, straw meal, lime; incl. infinitely adjustbale dosing slider; variable speed regulation of the convoyed distribution on the right in driving direction; position of the spreader: rear, above the 3rd wheel	r;	2.51
	Radial brush Ø 1050 mm, 100% PP, hydraulic, clockwise/anti-clockwise rotation • incl. rubber curtain for radial brush	(only for H)	77
	Radial brush Ø 1050 mm, (equipment as described above) incl. deflector plate (left) for a thorough cleaning of the feed alley	(only for H)	89
	Weed brush Ø 750 mm, Brush type: 100 % flat steel Brush type: flat wire bunches and flat steel incl. mechanical pivoting device (right / left), parking stand, anti-clockwise/ clockwise rotation with mechanical inclination adjustment of the brush, variable rubber protection cloth	(only for H) (only for H)	98 1.19
	High-dump bucket, width: 87 cm, volume: 50 l, hydraulic dumping	(only for H)	70





1432 FARM-CLEAN (Hand-guided working tool)

The Tuchel "FARM-CLEAN"

has a strong Honda GCV 160 gasoline engine of 5,5 HP / 4 KW, distinguishing itself by a great power and smooth run. The fully galvanized machine is driven by a powerful hydraulic aggregate with forward gear and reverse speed (rod steering / no Bowden wires). Large field wheels (big ground clearance) transfer forces optimally to the ground and thus the capacity is completely exhausted. Standard equipment includes hydraulic connections for the attachment of the various tools, which can be mounted / dismounted toolless.

1.994,-

• Continuously variable traction drive up to 3,7 km/h, activation via rods and adjusting wheel (no Bowden cables)

394,-

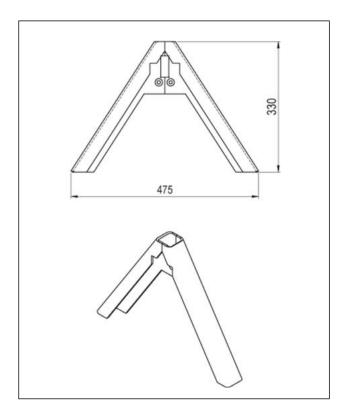
• Special tyres, extra large field tyres 16 x 6.50 x 8 (ø 400 mm)

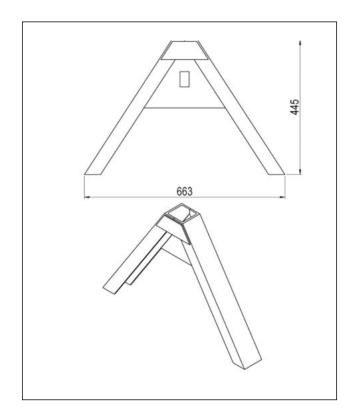
215,-

1441 Tools

Slurry scraper	
100 cm, in V-shape, equipped as a double-lip scraper, incl. levelling, zinc-plated, incl. resistant diepothan-lips, ensures	a
simple and quick cleaning of slatted floors, even in narrow cow-houses	
Side brush ø 600 mm, 100 % PP, adjustable by inclination iron, incl. support wheel, to sweep high-bed cubicles	!
Fodder push blade	
110 cm, angling right and left, incl. levelling, powder-coated, with wear-resistant clearing lip to distribute fodder and t	o clean
the feed table simultaneously	!
Snow blade	
95 cm / height 40 cm, angling right and left, incl. resistant clearing lip, levelling, powder-coated	
Axial road sweeper	
hydraulic drive, brush Ø 320 mm, 100 % PP, powder-coated, pivoting to the right and left, incl. levelling	
• 75 cm	
• 100 cm	1.
Dirt collector	
powder-coated, suits the axial sweeper, incl. clearing lip	
• 75 cm	
• 100 cm	
Radial road sweeper	
Ø 800 mm, 100 % PP, powder-coated, hydraulic drive, incl. right/left run	1.
Weed brush	
Ø 600 mm , 100 % flat steel, hydraulic drive, incl. right/left run	
Bedding tool "EL" with electric drive (24 V), volume 48 litres, battery-powered, max. time limit 30 mins, incl. char	ger.;
for materials such as: sawdust, straw meal, lime; incl. infinitely adjustbale dosing slider; variable speed regulation of the	5
distribution on the right in driving direction; Mounting via own chassis	2.

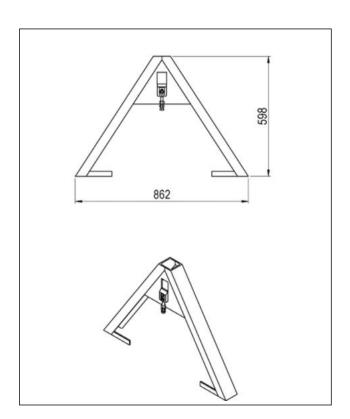
Packaging machine (net)	40,-
Packaging tool (net)	25,- / pc.
Our prices are ex works!	



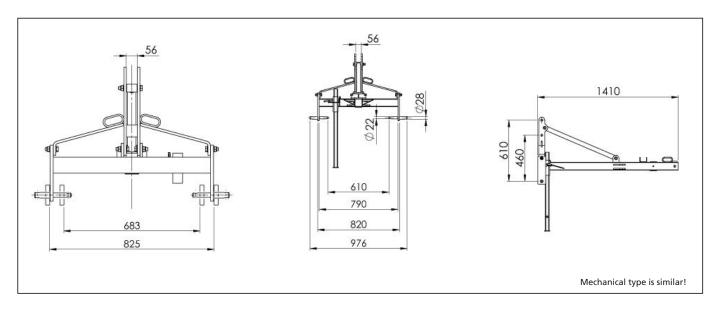


A-frame: CAT 0

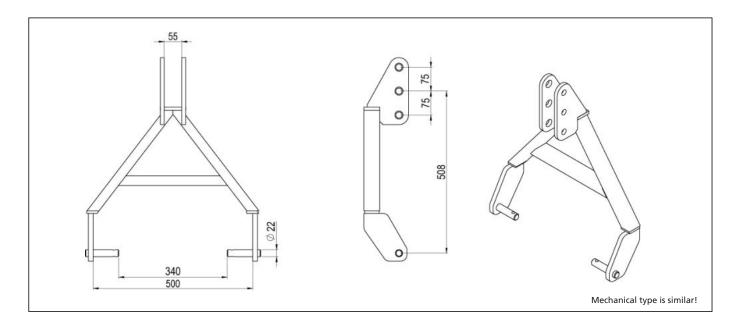
A-frame: CAT Communal



A-frame: CAT I

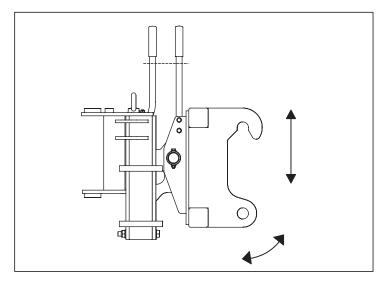


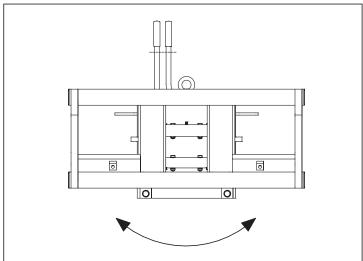
Three-point linkage: CAT | / ||



Three-point linkage: CAT | N

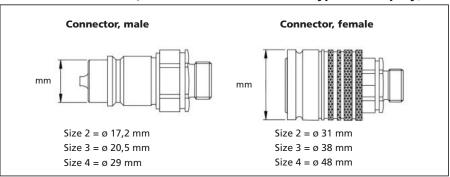
3-D levelling



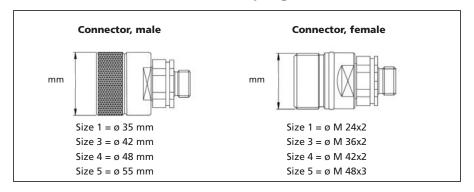


Hydraulic connectors - Type overview

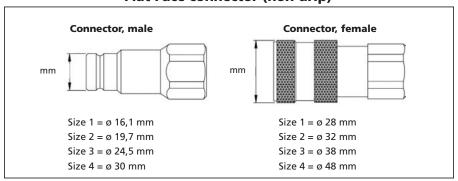
SVK-connector (size 3 = standard, further types on enquiry)




Screw coupling



Flat-Face connector (non-drip)



For hydraulic couplings in special size or larger than size 4 an additional price may be charged.



WaveLine



WaveLine with CrownLock system




Beeline




PP or PP / Wire



Snowline



Brush segments



Brush shaft for brush elements



Brush shaft for brush segment

Export Sales Team



Eckhard Rahe

e.rahe@tuchel.com +49 (0) 5971 9675-15 Mobile: +49 (0) 151 65873713



Christian Schulte c.schulte@tuchel.com +49 (0) 5971 9675-39 Mobile: +49 (0) 174 4928815



Notes

	_
	_
	_
	_

Quality "made in Germany"!



Again and again working machines and tools from TUCHEL set a new course in agriculture and construction business. In our modern manufacturing plant in Salzbergen our highly qualified personnel manufacture well over 3.000 machines per year. Our product range goes from road sweepers, snow blades and snow ploughs to hand-guided machinery and vehicles. Whether road sweepers, snow blades, hand-operated machines or multifunctional all-wheel-drive vehicles: Tuchel counts on quality and only uses high-quality components, such as eg. motors from Sauer Danfoss. That's another good reason for making Tuchel to your reliable business partner!

Ask for product info now!



Tuchel Maschinenbau GmbH · Holsterfeld 15 · D-48499 Salzbergen Phone: +49 (0) 59 71-96 75-0 · Fax: +49 (0) 59 71-96 75-30 E-Mail: export@tuchel.com · www.tuchel.com

Please note: Wire bristles may loosen or break due to manufacture. In sensitive areas this can lead to injuries. We assume no liability therefore.